









Third Summer School:

Multiannual and Investment Budgeting at Local Level in SEE



NALAS SUMMER SCHOOL

ON LOCAL GOVERNANCE AND INTERGOVERNMENTAL

FISCAL RELATIONS

10-15 July 2016 Lake Ohrid, Macedonia

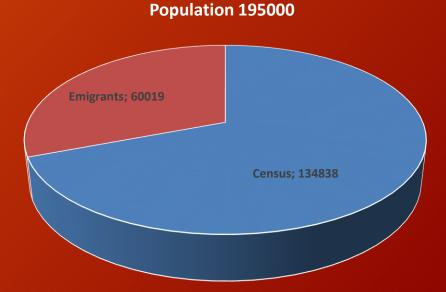
MUNICIPAL FINANCES SELF-ASSESSMENT (MFSA) MUNICIPALITY OF VLORE Urban Partnership Program II (UPPII) World Bank Institute





Vlora

- Surface 619 km²
- Population NCR 2016 194430
- Population INSTAT (2011 census) 104936
- 5 Administrative Units
 - 2 Cities (Vlora, Orikum) and 37 Villages
- 4500 businesses



Municipal staff 2016

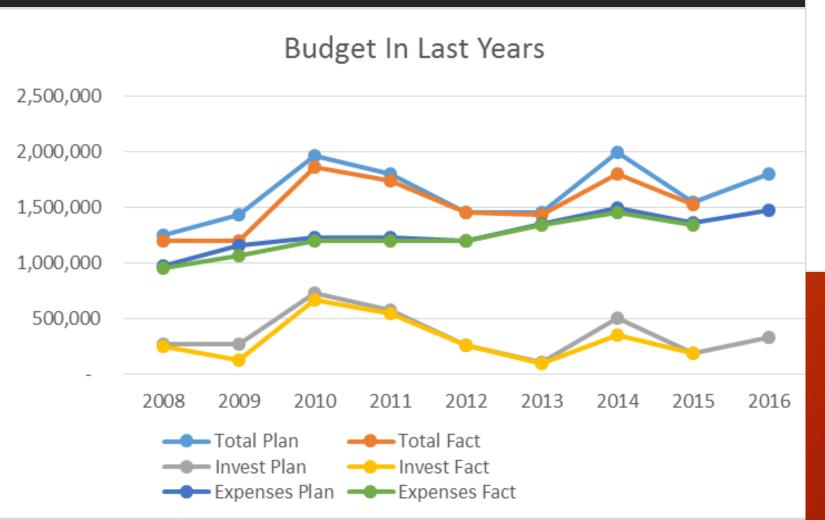
• Municipal staff 2016

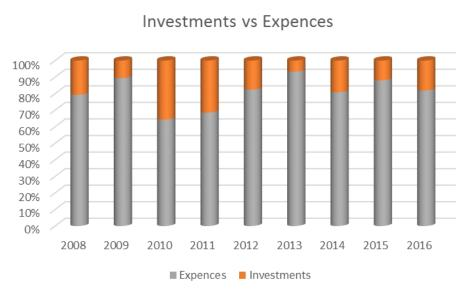
• Total	743
 General administration (Vlorë Municipality) 	322
• Education, Culture and Sports	83
Social Services	32
 Technical services units 	136
 Environment (including urban waste) 	170

GDP per capita - 3,237 €

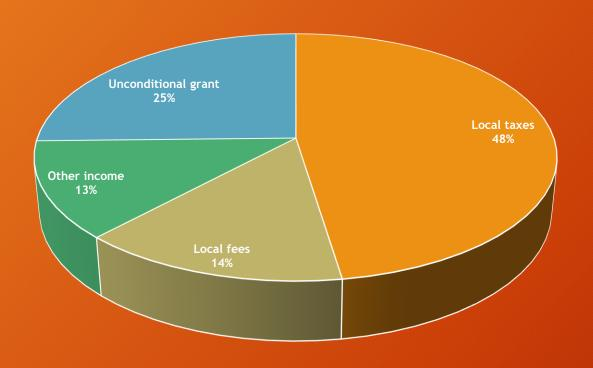
	Family Taxes	Business Taxes
Number of units	44024	4412
Water supply	30 ALL/m3 (0.21 €/m3)	60 ALL/m3 (0.42 €/m3)
Sewage	11 ALL/m3 (0.08 €/m3)	30 ALL/m3 (0.21 €/m3)
Street cleaning and waste	1800 (13 €)	variable
Property	10 ALL/m2 (0.07 €/m2)	300 ALL/m2 (2.15 €/m2)
The tax of impact on infrastructure	2%	8%
Fee for the occupation of public space		20 ALL/m2 (0.14 €/m2)
Billboard		45000 ALL/m2 (325 €/m2)

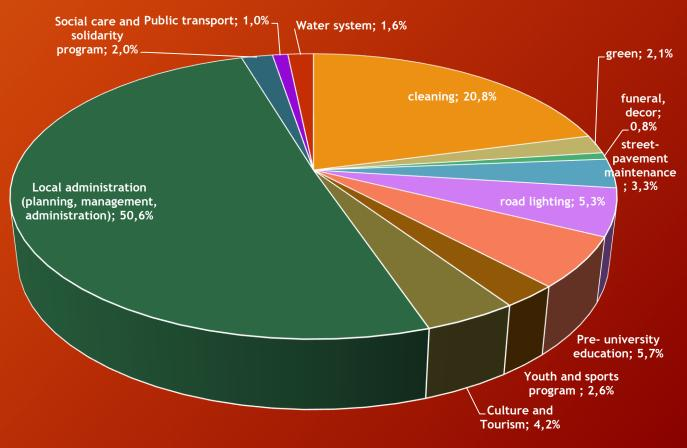
Vlora Budget 1,535,527 ALL (11.2 million €)





2016 Budget Revenues vs Expenditure 1,535,527 ALL (11.2 million €)



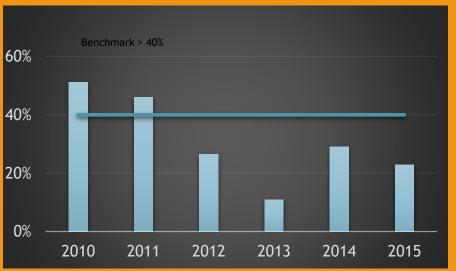


Fiscal autonomy

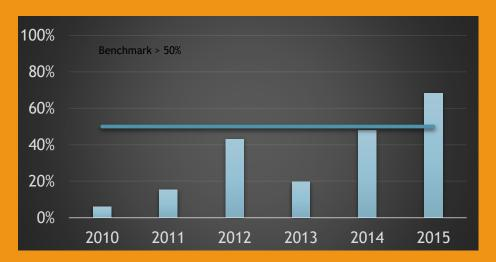


Own tax receipts + unconditional grants)/Current revenues

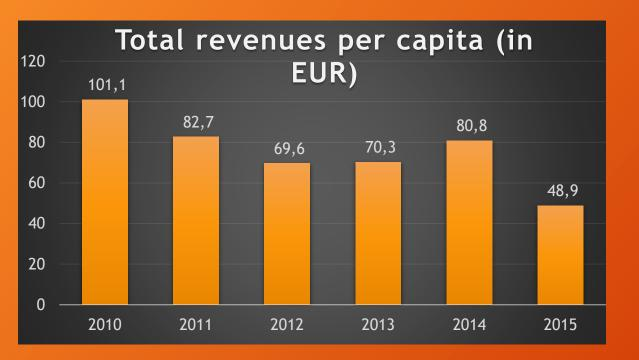
Capital investment

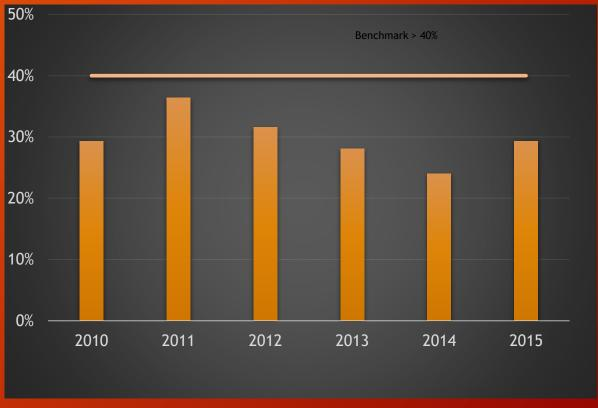


Capital investment expenditure / Current revenues



Capital investment expenditure delegated by State / Total investment expenditure





Salaries & wages / Operating expenditures

Challenges

- Territorial and administrative reform
 - Increase of territory covered by 25 times and population by 40%
 - 7 new functions
- Lack of ICT
 - TAIS
 - FAIS
 - GIS
 - Statistics
- Changes in the construction market